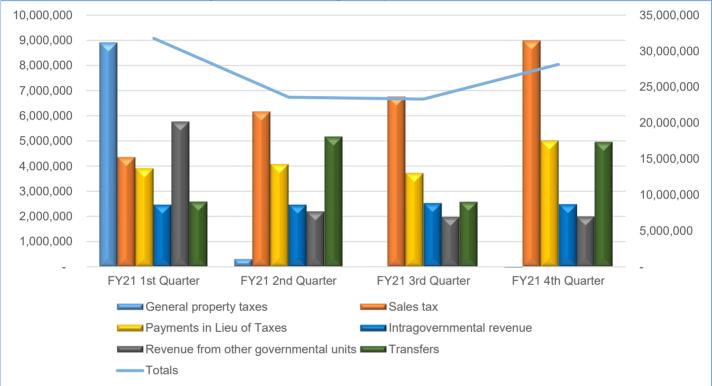


General Fund Quarterly Revenue Report

4th Quarter Fiscal Year 2021

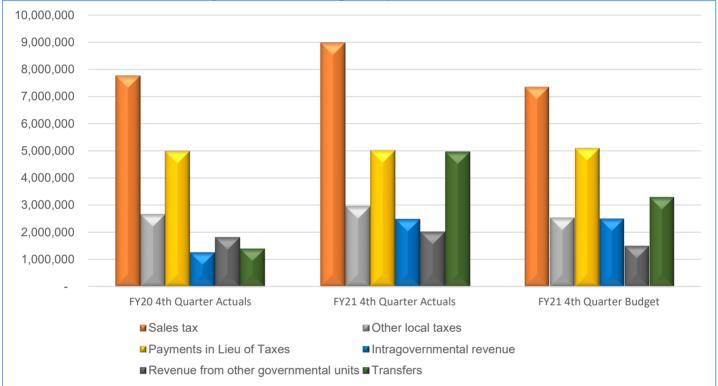


| Revenue Categories | FY21 1st Quarter | FY21 2nd Quarter | FY21 3rd Quarter | FY21 4th Quarter |
|---------------------------------------|------------------|------------------|------------------|------------------|
| General property taxes | 8,910,399 | 307,973 | 10,366 | (81,810) |
| Sales tax | 4,375,216 | 6,179,806 | 6,761,178 | 8,979,675 |
| Other local taxes | 2,452,598 | 2,030,346 | 3,657,885 | 2,941,501 |
| Payments in Lieu of Taxes | 3,914,899 | 4,076,247 | 3,729,235 | 5,005,887 |
| Licenses and permits | 86,075 | 75,383 | 360,307 | 581,184 |
| Fines | 167,396 | 151,406 | 163,455 | 148,733 |
| Fees and service charges | 699,822 | 718,411 | 1,098,611 | 836,480 |
| Intragovernmental revenue | 2,463,534 | 2,461,928 | 2,522,689 | 2,482,337 |
| Revenue from other governmental units | 5,757,205 | 2,205,074 | 1,990,542 | 2,008,552 |
| Investment revenue | 89,093 | (117,320) | (51,373) | 18,194 |
| Miscellaneous | 261,192 | 321,052 | 493,242 | 277,898 |
| Transfers | 2,597,074 | 5,169,522 | 2,590,582 | 4,953,712 |
| Totals | 31,774,501 | 23,579,827 | 23,326,718 | 28,152,342 |



General Fund Revenue Comparison Report

4th Quarter Fiscal Year 2021

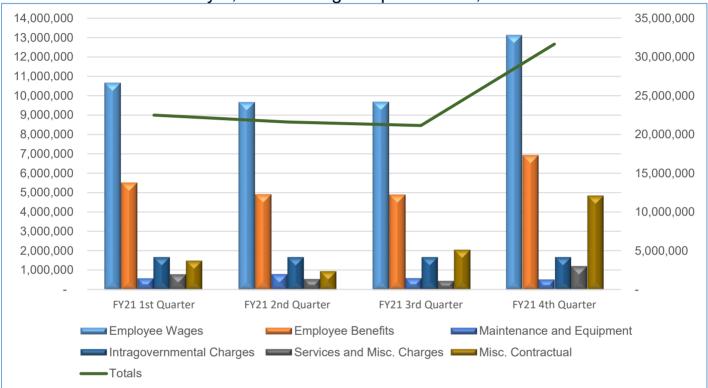


| Revenue Categories | FY20 4th Quarter Actuals | FY21 4th Quarter Actuals | FY21 4th Quarter Budget | FY20-FY21 Difference | FY21 Budget to Actual |
|---------------------------------------|-----------------------------|-----------------------------|----------------------------|-------------------------|--------------------------|
| General property taxes | (215,918) | (81,810) | (106,274) | 134,108 | 24,464 |
| Sales tax | 7,770,881 | 8,979,675 | 7,352,094 | 1,208,794 | 1,627,581 |
| Other local taxes | 2,652,882 | 2,941,501 | 2,523,271 | 288,619 | 418,229 |
| Payments in Lieu of Taxes | 4,974,201 | 5,005,887 | 5,077,095 | 31,686 | (71,208) |
| Licenses and permits | 676,350 | 581,184 | 440,150 | (95,166) | 141,034 |
| Fines | 171,958 | 148,733 | 297,478 | (23,226) | (148,745) |
| Fees and service charges | 693,229 | 836,480 | 743,811 | 143,251 | 92,668 |
| Intragovernmental revenue | 1,268,773 | 2,482,337 | 2,495,400 | 1,213,565 | (13,062) |
| Revenue from other governmental units | 1,810,629 | 2,008,552 | 1,497,053 | 197,924 | 511,499 |
| Investment revenue | 53,869 | 18,194 | 294,040 | (35,675) | (275,847) |
| Miscellaneous | 568,369 | 277,898 | 202,760 | (290,470) | 75,138 |
| Transfers | 1,399,801 | 4,953,712 | 3,288,494 | 3,553,911 | 1,665,218 |
| Totals | 21,825,024 | 28,152,342 | 24,105,373 | 6,327,318 | 4,046,969 |



General Fund Quarterly Expense Report

4th Quarter Fiscal Year 2021

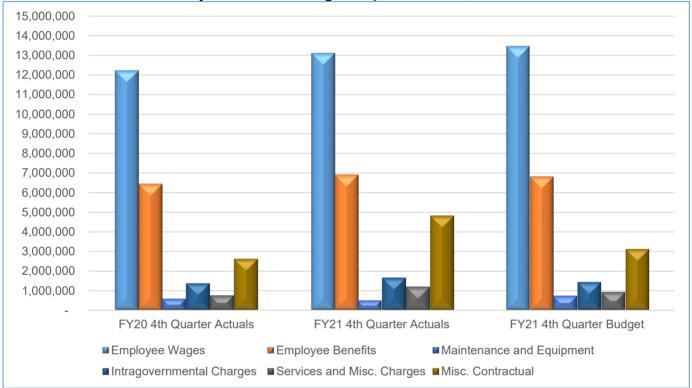


| Expense Categories | FY21 1st Quarter | FY21 2nd Quarter | FY21 3rd Quarter | FY21 4th Quarter |
|----------------------------|------------------|------------------|------------------|------------------|
| Employee Wages | 10,654,619 | 9,669,417 | 9,679,399 | 13,104,297 |
| Employee Benefits | 5,510,608 | 4,915,302 | 4,896,919 | 6,910,975 |
| Construction Materials | 250,592 | 166,171 | 383,726 | 1,150,046 |
| Operating Supplies | 330,530 | 347,970 | 366,002 | 533,803 |
| Maintenance and Equipment | 572,018 | 779,007 | 579,996 | 514,534 |
| Training and Travel | 46,366 | 21,521 | 69,395 | 127,628 |
| Intragovernmental Charges | 1,656,854 | 1,659,565 | 1,656,779 | 1,658,640 |
| Utilities | 387,013 | 451,537 | 409,756 | 542,164 |
| Services and Misc. Charges | 778,187 | 543,646 | 448,700 | 1,184,220 |
| Misc. Contractual | 1,498,661 | 959,153 | 2,061,103 | 4,821,951 |
| Transfers Out | 543,126 | 843,126 | 543,126 | 1,000,626 |
| Capital Outlay | 254,248 | 1,245,081 | 53,904 | 102,689 |
| Totals | 22,482,823 | 21,601,495 | 21,148,805 | 31,651,574 |



General Fund Expense Comparison Report

4th Quarter Fiscal Year 2021



| Expense Categories | FY20 4th Quarter Actuals | FY21 4th Quarter Actuals | FY21 4th Quarter Budget | FY20-FY21 Difference | FY21 Budget to Actual |
|----------------------------|-----------------------------|--------------------------------|-------------------------------|-------------------------|--------------------------|
| Employee Wages | 12,219,389 | 13,104,297 | 13,457,809 | 884,908 | (353,512) |
| Employee Benefits | 6,446,536 | 6,910,975 | 6,814,125 | 464,440 | 96,850 |
| Construction Materials | 265,533 | 1,150,046 | 666,259 | 884,513 | 483,787 |
| Operating Supplies | 420,785 | 533,803 | 752,175 | 113,018 | (218,371) |
| Maintenance and Equipment | 589,594 | 514,534 | 737,659 | (75,060) | (223,125) |
| Training and Travel | 57,529 | 127,628 | 136,151 | 70,099 | (8,522) |
| Intragovernmental Charges | 1,376,181 | 1,658,640 | 1,445,123 | 282,459 | 213,516 |
| Utilities | 384,296 | 542,164 | 504,390 | 157,868 | 37,774 |
| Services and Misc. Charges | 753,447 | 1,184,220 | 927,931 | 430,773 | 256,289 |
| Misc. Contractual | 2,635,719 | 4,821,951 | 3,131,223 | 2,186,232 | 1,690,728 |
| Transfers Out | 470,072 | 1,000,626 | 1,171,349 | 530,555 | (170,723) |
| Capital Outlay | 67,706 | 102,689 | 207,860 | 34,983 | (105,171) |
| Totals | 25,686,787 | 31,651,574 | 29,952,054 | 5,964,787 | 1,699,519 |



General Fund Revenues Over/(Under) Expenses

Fiscal Year 2021

| Revenue Categories | FY21 1st Quarter | FY21 2nd Quarter | FY21 3rd Quarter | FY21 4th Quarter |
|---------------------------------------|------------------|------------------|------------------|------------------|
| General property taxes | 8,910,399 | 307,973 | 10,366 | (81,810) |
| Sales tax | 4,375,216 | 6,179,806 | 6,761,178 | 8,979,675 |
| Other local taxes | 2,452,598 | 2,030,346 | 3,657,885 | 2,941,501 |
| Payments in Lieu of Taxes | 3,914,899 | 4,076,247 | 3,729,235 | 5,005,887 |
| Licenses and permits | 86,075 | 75,383 | 360,307 | 581,184 |
| Fines | 167,396 | 151,406 | 163,455 | 148,733 |
| Fees and service charges | 699,822 | 718,411 | 1,098,611 | 836,480 |
| Intragovernmental revenue | 2,463,534 | 2,461,928 | 2,522,689 | 2,482,337 |
| Revenue from other governmental units | 5,757,205 | 2,205,074 | 1,990,542 | 2,008,552 |
| Investment revenue | 89,093 | (117,320) | (51,373) | 18,194 |
| Miscellaneous | 261,192 | 321,052 | 493,242 | 277,898 |
| Transfers | 2,597,074 | 5,169,522 | 2,590,582 | 4,953,712 |
| Totals | 31,774,501 | 23,579,827 | 23,326,718 | 28,152,342 |

| Expense Categories | FY21 1st Quarter | FY21 2nd Quarter | FY21 3rd Quarter | FY21 4th Quarter |
|-------------------------------|------------------|------------------|------------------|------------------|
| Employee Wages | 10,654,619 | 9,669,417 | 9,679,399 | 13,104,297 |
| Employee Benefits | 5,510,608 | 4,915,302 | 4,896,919 | 6,910,975 |
| Construction Materials | 250,592 | 166,171 | 383,726 | 1,150,046 |
| Operating Supplies | 330,530 | 347,970 | 366,002 | 533,803 |
| Maintenance and Equipment | 572,018 | 779,007 | 579,996 | 514,534 |
| Training and Travel | 46,366 | 21,521 | 69,395 | 127,628 |
| Intragovernmental Charges | 1,656,854 | 1,659,565 | 1,656,779 | 1,658,640 |
| Utilities | 387,013 | 451,537 | 409,756 | 542,164 |
| Services and Misc. Charges | 778,187 | 543,646 | 448,700 | 1,184,220 |
| Misc. Contractual | 1,498,661 | 959,153 | 2,061,103 | 4,821,951 |
| Transfers Out | 543,126 | 843,126 | 543,126 | 1,000,626 |
| Capital Outlay | 254,248 | 1,245,081 | 53,904 | 102,689 |
| Totals | 22,482,823 | 21,601,495 | 21,148,805 | 31,651,574 |
| Revenues Over/(Under) Expense | 9,291,678 | 1,978,332 | 2,177,913 | (3,499,232) |



General Fund Fiscal Year Comparison Report

Fiscal Year 2020 to 2021

| Revenue Categories | FY20 Actuals | FY21 Actuals | FY21 Budget | FY20-FY21 Difference | FY21 Budget to Actual |
|---------------------------------------|--------------|--------------|-------------|-------------------------|-----------------------|
| General property taxes | 8,947,930 | 9,146,927 | 9,176,073 | 198,997 | (29,147) |
| Sales tax | 23,668,382 | 26,295,876 | 22,608,660 | 2,627,493 | 3,687,216 |
| Other local taxes | 10,418,850 | 11,082,329 | 10,306,968 | 663,479 | 775,361 |
| Payments in Lieu of Taxes | 16,784,702 | 16,726,267 | 17,335,076 | (58,434) | (608,809) |
| Licenses and permits | 1,002,066 | 1,102,948 | 1,044,290 | 100,882 | 58,658 |
| Fines | 802,706 | 630,988 | 1,287,090 | (171,718) | (656,102) |
| Fees and service charges | 2,384,529 | 3,353,323 | 2,696,733 | 968,794 | 656,590 |
| Intragovernmental revenue | 5,075,091 | 9,930,488 | 9,981,599 | 4,855,397 | (51,111) |
| Revenue from other governmental units | 4,059,083 | 11,961,374 | 6,178,657 | 7,902,290 | 5,782,717 |
| Investment revenue | 878,366 | (61,407) | 1,176,161 | (939,773) | (1,237,568) |
| Miscellaneous | 1,651,090 | 1,353,384 | 819,540 | (297,705) | 533,844 |
| Transfers | 8,292,111 | 15,310,890 | 13,773,100 | 7,018,779 | 1,537,790 |
| Totals | 83,964,906 | 106,833,388 | 96,383,948 | 22,868,482 | 10,449,440 |

| Expense Categories | FY20 Actuals | FY21 Actuals | FY21 Budget | FY20-FY21 | FY21 Budget |
|-------------------------------|--------------|--------------|-------------|------------|-------------|
| | | | | Difference | to Actual |
| Employee Wages | 40,267,610 | 43,107,732 | 46,248,866 | 2,840,122 | (3,141,134) |
| Employee Benefits | 20,862,071 | 22,233,804 | 22,527,394 | 1,371,733 | (293,590) |
| Construction Materials | 1,615,871 | 1,950,534 | 2,222,353 | 334,663 | (271,819) |
| Operating Supplies | 1,271,620 | 1,578,304 | 2,326,707 | 306,685 | (748,403) |
| Maintenance and Equipment | 2,349,044 | 2,445,555 | 3,053,839 | 96,511 | (608,284) |
| Training and Travel | 263,464 | 264,910 | 561,907 | 1,446 | (296,997) |
| Intragovernmental Charges | 7,411,937 | 6,631,838 | 6,630,950 | (780,099) | 888 |
| Utilities | 1,363,749 | 1,790,470 | 1,795,470 | 426,721 | (5,000) |
| Services and Misc. Charges | 2,364,043 | 2,954,755 | 3,763,917 | 590,712 | (809,162) |
| Misc. Contractual | 4,738,549 | 9,340,868 | 9,639,182 | 4,602,319 | (298,314) |
| Transfers Out | 1,898,027 | 2,930,005 | 2,930,005 | 1,031,978 | (0) |
| Capital Outlay | 463,911 | 1,655,922 | 2,288,600 | 1,192,011 | (632,678) |
| Totals | 84,869,895 | 96,884,698 | 103,989,190 | 12,014,803 | (7,104,493) |
| Revenues Over/(Under) Expense | (904,989) | 9,948,690 | (7,605,243) | | |